Accelerometer with armored integral cable

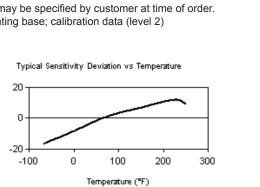
SM103



SPECIFICATIONS

0 '4' '4 1 4 50/	400 \ \ \ \ \ \ \ \ \ \ \ \ \ \ \ \ \ \
Sensitivity, ±15%	100 mV/g
Acceleration range	50 g
Amplitude nonlinearity	1%
Frequency response, ±3 dB	0.5 - 10,000 Hz
Resonance frequency	25 kHz
Transverse sensitivity, max	7% of axial
Temperature response	see graph
Power requirement: Voltage source Current regulating diode	18 - 28 VDC 2 - 20 mA
Electrical noise, equiv. g: Broadband 1 Hz to 10 kHz Spectral 10 Hz 100 Hz 1,000 Hz	350 μg 8 μg/√Hz 5 μg/√Hz 4 μg/√Hz
Output impedance, max	150 Ω
Bias output voltage	8 to 12 VDC
Grounding	case isolated, internally shielded
Temperature range	–50° to +120°C
Vibration limit	500 g peak
Shock limit	5,000 g peak
Sealing	hermetic
Enclosure rating	IP67
Sensing element design	ceramic, shear
Weight (without cable)	31 grams
Case material	stainless steel
Mounting	1/4-28 stud
Integral cabling ¹	side exit, integral cable, polyurethane with stainless steel armor jacket, 10 ft. standard length

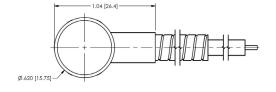
Notes: ¹ Other cable lengths may be specified by customer at time of order. Accessories supplied: mounting base; calibration data (level 2)

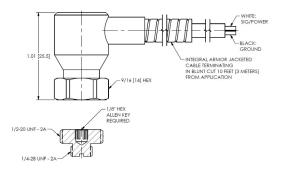




Key features

- · Low profile
- Pivoting base
- · 10 ft. armored jacketed integral cable





Connections	
Function	Cable conductor color
power/signal	white
ground	black

CE

Note: Due to continuous process improvement, specifications are subject to change without notice.

Sensitivity Deviaition (%)

Tel: +1 (301) 330-8811 Fax: +1 (301) 330-8873 info@wilcoxon.com